

# Limitorque™ LPC

Limitorque Pneumatic Compact Scotch Yoke Actuator



**Experience In Motion** 



### Limitorque Fluid Power Systems



The Flowserve Limitorque portfolio of products makes valve control easier in so many ways — in almost as many ways as the applications they serve.

The Limitorque Pneumatic Compact (LPC) range is a robust, lightweight, modular Scotch yoke design available in both spring return and double acting configurations. It is suitable for actuating ball, butterfly and plug valves or any other quarter-turn application.

LPC compact actuators deliver up to 5500 Nm\* (4057 ft-lb) of precisely controlled torque. The LPC product range is complementary to the Limitorque LPS heavy-duty pneumatic Scotch yoke actuators.

A similar design philosophy to the heavy-duty LPS was applied to the new LPC range, delivering enhanced performance and high reliability. The LPC is available in standard as well as special material configurations upon request.

LPC actuators are complemented by a comprehensive range of control systems, including ESD, PST and Quick Closing options. A suite of standard controls systems is available for short delivery, but the Limitorque engineering team can design custom solutions for the largest and most complex customer requirements.

\* For higher torque ranges, consult factory.

Today's industry requirements are more rigorous than ever before. Nowhere is this more evident than in the oil and gas industry where new requirements are incorporated into project specifications almost every day. Limitorque has addressed these demanding requirements in the design of their latest fluid power products, the LPC and LPS actuators. This makes LPC and LPS the most technically advanced and market-compliant actuators available anywhere in the world.

The LPC actuator features a 25-year design life, depending on service conditions, proper installation, operation and maintenance. In order to achieve this industry-leading design life, in-field maintenance is prescribed to be performed every five years of operation. For high-cycle applications, such as control valve operation, more frequent maintenance of replaceable wear surfaces, as outlined in EN 15714, may be required.

To complete the actuation package, LPC actuators are available with accessories such as lockout modules and manual overrides. Limitorque provides engineering design services for mounting hardware to ensure that your actuation solution is ready to handle the toughest challenges.



### LPC Limitorque Pneumatic Compact Scotch Yoke Actuators

With a 25-year design life\* and a maintenance interval up to five years\*, the LPC Limitorque Pneumatic Compact actuator is a complementary product to the available range of Limitorque LPS heavy-duty pneumatic Scotch yoke actuators.

#### Features

- Spring Return Single Acting (Fail Close CW and Fail Open CCW) and Double Acting (Fail Last / Fail-as-is) executions
- Easy field conversion from Fail Close CW to Fail Open CCW configuration or vice versa
- Symmetrical and Canted Scotch yoke types to perfectly fit valve torque requirement
- Housing constructed in Nodular Ductile Cast Iron; Carbon Steel or different materials of construction available upon request.
- Carbon Steel ENP lined Cylinders; Stainless Steel Cylinders, Tie Rods and Spool Pieces available upon request
- External Tie Rods cylinder construction; protected Tie Rods version available upon request for offshore applications
- Upon request, available in balanced weight configuration, with cylinder and spring installed on opposite sides of central body\*\*
- Suitable for use in on/off, modulating and control valve application in general service, protective service and safety applications such as ESD or HIPPS
- Full range of accessories: switchboxes, positioners; ESD and PST functionalities; custom control panels; fire protection; manual overrides

#### **Specifications**

- Torque range from 50 Nm (37 ft-lb) up to 5500 Nm (4057 ft-lb)\*\*
- Maximum allowable working pressure (MAWP): 12 barg (174 PSIG)
- -29°C to 100°C (-20°F to 212°F) standard operating temperature range; Low temperature -60°C (-76°F) and high temperature 160°C (320°F) ranges available upon request (polar, cold, arid and tropical temperature requirements in accordance with IEC 60721)
- End mounted adjustable travel stop ± 5°, available also in an enclosed protected version upon request

#### Key Certifications and Standards Compliance

- Certified according to ATEX 94/9/EC Ex II 2GD c IIC T6
- NEMA4 and NEMA4X per NEMA 250
- IP66/IP66M and IP67/IP67M certified
- SIL 3 certified in accordance with IEC 61508
- · Available valve interface in compliance with ISO 5211
- Actuator spring design in compliance with EN 13906
- Corrosion protection in compliance with ISO 12944-2 and EN 15714-3; optionally available up to and including C5-M
- Available in compliance with NACE specification MR0175 for sour gas applications
- Available in compliance with PED 97/23/EC, ASME BPVC Sec. VIII Div. 1, EN 13445-3 Part 2 for Unfired Pressure Vessels
- Manufactured and tested in compliance with ISO 9001 and EN 15714-3
- Available according to CU TR and GOST-R

#### \* Depending on service conditions, proper installation, operation and maintenance.

\*\* Consult factory for other sizes or for more information.

#### LPC Modular Design and Accessories

LPC Spring Return Without Manual Override



LPC Spring Return With Manual Override



LPC Double Acting Without Manual Override



LPC Double Acting With Manual Override

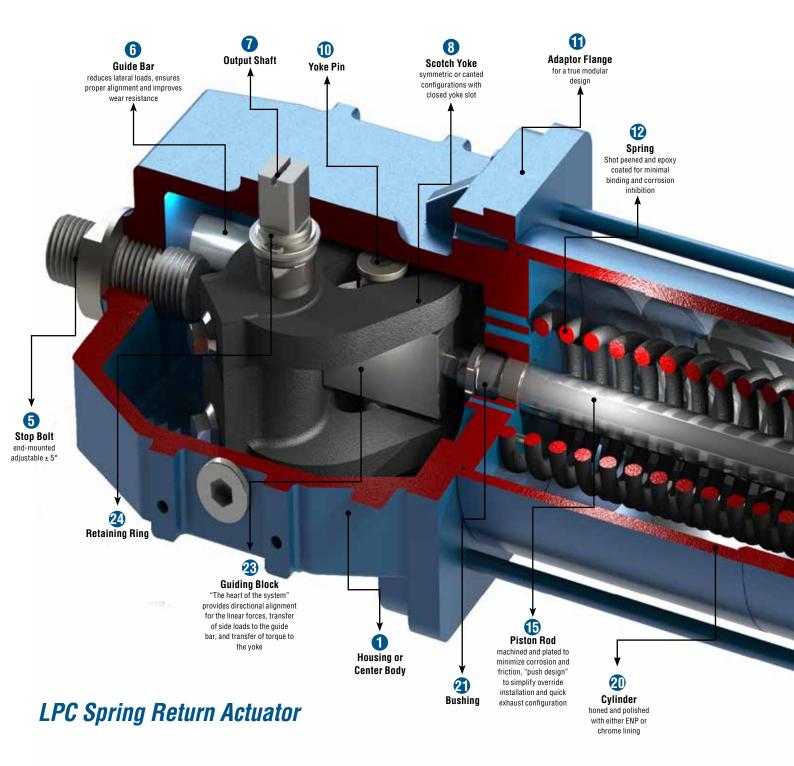


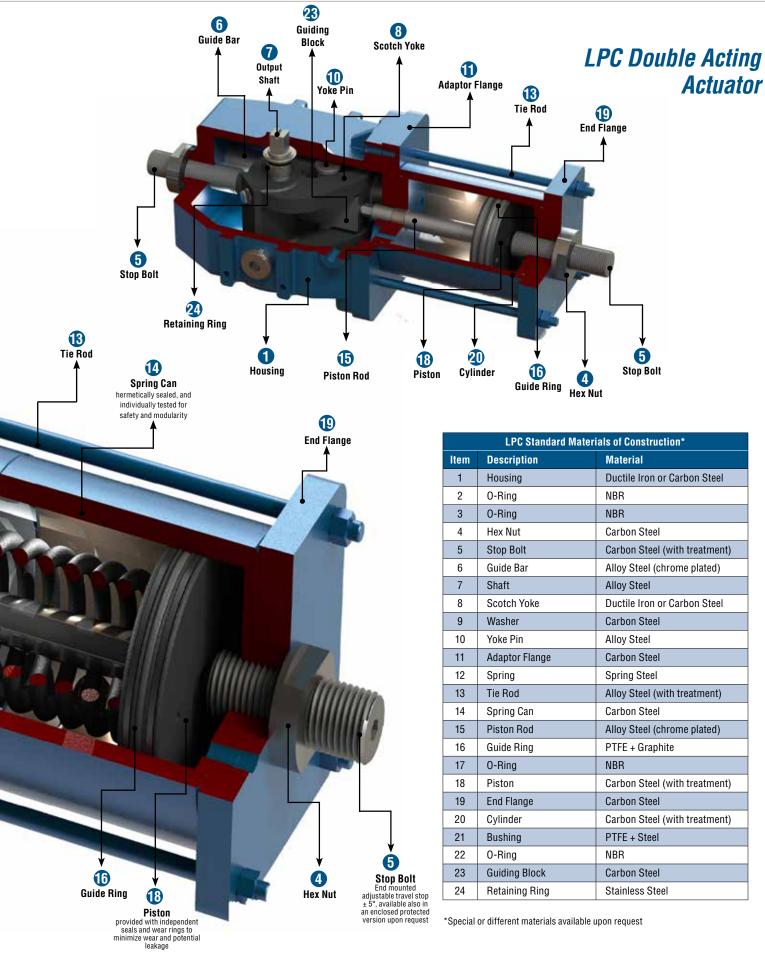
LPC Special (Balanced Weight) Configuration, With Cylinder and Spring Installed on Opposite Sides of Central Body



# Anatomy of Limitorque LPC Actuator

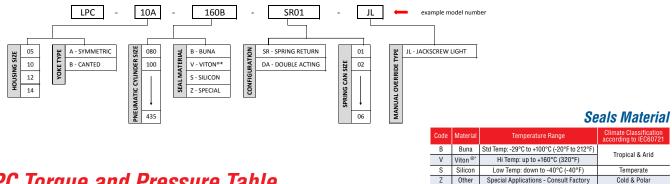
The LPC range of Limitorque Pneumatic Actuators is a robust, lightweight modular Scotch yoke design, available in both spring return and double acting configurations. The LPC product range is complementary to the already available range of Limitorque LPS heavy-duty pneumatic Scotch yoke actuators. A similar design philosophy to the heavy-duty LPS was applied to the new LPC range, delivering enhanced performance and high reliability. The LPC is available in a selection of standard as well as special materials, upon request.







# **LPC Actuator Selection Table**



### LPC Torque and Pressure Table

Model	MOT Maximum Operating Torque Nm (ft-lb)	MOP Maximum Operating Pressure barg (PSIG)	MAWP Maximum Allowable Working Pressure barg (PSIG)
LPC-05	500 (369)		
LPC-10	1600 (1180)	Variable for every model	10 (174)
LPC-12	3500 (2582)	Variable for every model 12 (174)	
LPC-14	5500 (4057)		

\* For higher output torques, consult factory.

### LPC Sizing and Selection

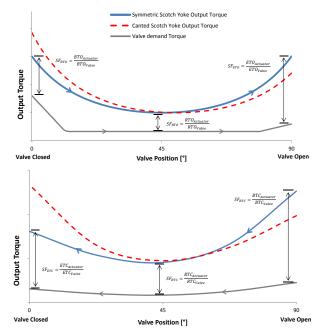
Due to the Scotch yoke mechanism, LPC actuators have a particular U-shaped output torque curve, whether powered by a fixed supply pressure or the spring.

For a proper actuator model selection, the safety factors between actuator output torque and valve torque requirement shall be calculated at least in six points along the valve stroke. In addition, a final check is necessary to guarantee that actuator Maximum Output Torque does not exceed valve Maximum Allowable Stem Torque (MAST).

The minimum set of parameters and features necessary for an optimal actuator selection:

- · Valve torques, including MAST
- Type of actuator:
  - Single Acting/Spring Return: Fail Safe Close (CW) or Fail Safe Open (CCW)
  - Double Acting configuration for Fail Last or Fail As Is
- Minimum, Normal and Maximum Pneumatic Supply pressure to the actuator
- Safety Factors requested by the project or by a specific application
- Working Temperature range
- Open/Close stroking times
- Additional options (manual override, control panel, limit switch box, positioner,...)

\*Viton is a registered trademarks of E. I. du Pont de Nemours



Detailed output torque graphs covering the full valve stroke are available for both spring return and double acting actuators.

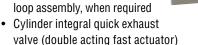
#### **Definitions**

BTO	Break to open torque	BTC	Break to close torque
RTO	Running to open torque	RTC	Running to close torque
ETO	End to open torque	ETC	End to close torque
MAST	Maximum allowable stem torque	SF	Safety factor

# **Control System Options**

Limitorque offers a selection of standard and custom controls packages for most applications to fill customers' needs for short lead-time, low-cost solutions.

- PST
- ESD
- Quick-closing
- · Modulating/CV functionality
- Quick exhaust valve with flow regulator suitable for closed loop assembly, when required



- Pneumatic booster (1/4 in, 1/2 in, 1 in size, AL and 316 SS)
- 3/2 and 5/2 pneumatic piloted valve with manual reset and override (1/4 in, 1/2 in, 1 in size, AL and 316 SS)
- Unidirectional and bidirectional flow regulator valve (1/4 in, 1/2 in, 1 in size, AL and 316 SS)
- Compact fittings to reduce pipe and control dimensions (1⁄4 in, 1⁄2 in, 1 in size, AL and 316 SS)

### Flowserve Solutions

In addition to providing actuators and controls designed to meet or exceed all of today's rigorous requirements, Flowserve and Limitorque lead the industry with all of the essential related solutions that our customers need to maintain peak efficiency and productivity.

- Aftermarket Parts and Services
- Business Assesments
- Actuator Inspection, Maintenance and Repair
- Engineering and Technical Services
  - Engineering Support
  - Technical Assessments
  - Equipment Performance Analysis and Upgrades
- Education and Training
  - On-site Training
  - Online Training
- Asset Data Management and Optimization Solutions

# Limitorque Additional Product Range Offering

#### **Electric Actuators and Controls**

- MX Non-intrusive, electronic multi-turn actuators
- QX Non-intrusive, electronic quarter-turn actuators
- Master station, controller for redundant networked actuators
- Network controls, Modbus, Profibus DP/PA, Foundation Fieldbus, DeviceNet, HART
- L120 Electro-mechanical, multi-turn electric actuators with integral and network controls
- SMB Electro-mechanical, multi-turn electric actuators for nuclear and severe duty service
- CEA Compact Electric Actuator

#### **Fluid Power Actuators**

- Scotch yoke pneumatic actuators LPS
- Compact Scotch yoke pneumatic actuators LPC
- Scotch yoke hydraulic actuators LHS
- Compact Scotch yoke hydraulic actuators LHC\*

\*Contact Flowserve for product availability and additional information.

- Linear pneumatic actuators LPL
- Linear hydraulic actuators LHL\*
- Direct gas actuators LDG
- Gas over oil actuators LGO\*
- Electro-hydraulic actuators LEH\*
- Standard and customized controls
- Application engineering support

Gearboxes

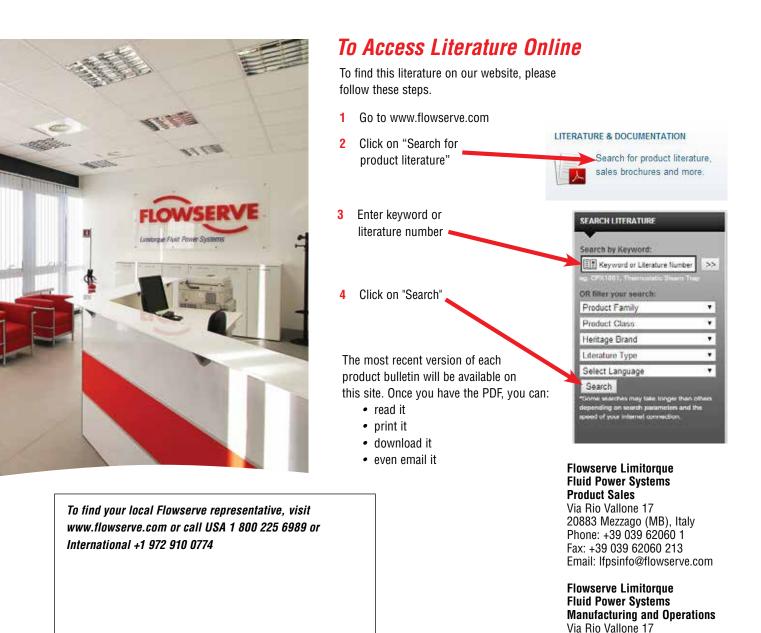
- V Bevel gearboxes for manual or motorized operation
- WG Worm gearboxes for manual or motorized operation
- SR Spur gearboxes for manual or motorized operation

### **One Flowserve Solution**

Flowserve brands for most common control accessories:

- Digital Positioners
- Logix<sup>™</sup>
- PMV™
- Analog Positioners
- PMV
- Accord<sup>™</sup>
- Diagnostic Software
  - ValveSight<sup>™</sup>
- Valve Controllers
  - Automax<sup>™</sup>
  - Worcester Controls<sup>™</sup>
- Limit Switch Boxes
  - Worcester Controls
  - PMVAutomax
  - Accord





FCD LFENBR0002-01-A4 Printed in USA. November 2015 © 2015 Flowserve Corporation.

Flowserve Corporation has established industry leadership in the design and manufacture of its products. When properly selected, this Flowserve product is designed to perform its intended function safely during its useful life. However, the purchaser or user of Flowserve products should be aware that Flowserve products might be used in numerous applications under a wide variety of industrial service conditions. Although Flowserve can (and other does) provide general guidelines, it cannot provide specific data and warnings for all possible applications. The purchaser/user must therefore assume the ultimate responsibility for the proper sizing and selection, installation, operation and maintenance of Flowserve products. The purchaser/user should read and understand the installation Operation Maintenance (IOM) instructions included with the product, and train its employees and contractors in the safe use of Flowserve products in connection with the specific application.

While the information and specifications contained in this literature are believed to be accurate, they are supplied for informative purposes only and should not be considered certified or as a guarantee of satisfactory results by reliance thereon. Nothing contained herein is to be construed as a warranty or guarantee, express or implied, regarding any matter with respect to this product. Because Rowserve is continually improving and upgrading its product design, the specifications, dimensions and information contained herein are subject to change without notice. Should any question arise concerning these provisions, the purchaser/user should contact Rowserve Corporation at any one of its worldwide operations or offices.

© 2015 Flowserve Corporation, Irving, Texas, USA. Flowserve is a registered trademark of Flowserve Corporation.

#### Flowserve Limitorque Fluid Power Systems Research & Development

Email: lfpsinfo@flowserve.com

20883 Mezzago (MB), Italy Phone: +39 039 62060 1 Fax: +39 039 62060 213

Viale dell'Artigianato 24 29122 Piacenza (PC), Italy Email: Ifpsinfo@flowserve.com



flowserve.com